

SO-1064-10444/10445

RELAY SOCKET
5 AMP



Basic socket series designation for:

XA

Designed to the standards and requirements of:

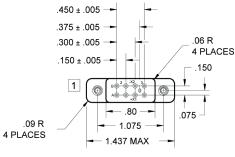
MIL-DTL-12883/45

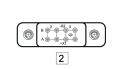
HARDWARE MOUNTING

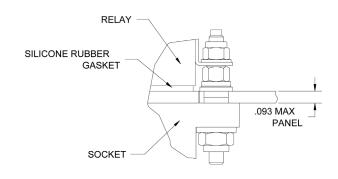
MOUNTING DETAIL 2 PLACES

.450 ± .005 →

SOCKET DRAWING

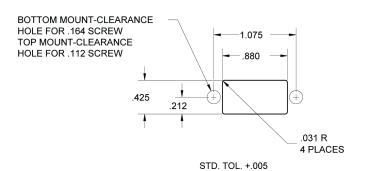






NO. .164-32 UNC-2A 2 PLACES STUD STAINLESS STEEL NO. .112-40 UNC-2A 2 PLACES NO. .112-40 UNC-2A 2.80 ± .015 NO. .112-40 UNC-2A 2 PLACES

MOUNTING DIMENSIONS



GENERAL CHARACTERISTICS

1. Supplied with mounting hardware NO. 20 contacts and crimp for coil code J (SO-1064-10444).	
2. Supplied with mounting hardware NO. 20 contacts and crimp for coil codes F,K (SO-1064-10445).	
3. Standard tolerances	.xx ±.01; xxx ± .005
4. Weight	.033 lbs. max
5. Temperature range	-70° C to +125° C